



# 86 - CORR & 4 EP | AESTHETIC BROCHURE

# ANOTHER DEFINITION OF THE PERFECT

As a spectacular combination of the cutting-edge hydraulic technology and the prominent Italian aesthetics, EP lives up to every strict standard of European Engineering in particular and of the world's lift in general.

As luxurious and elegant as a lotus, EP embodies the summit of the noble art as well as the advanced lift manufacturing. You will find another definition of the Perfect when it comes to EP.






# FIRST CLASS PRODUCTS

All of our components and materials of EP are carefully selected to ensure natural resources are used in a manner which does not adversely affect the environment.

All supplier-side items used in our production methodology are selected using strict criteria.







# **BRILLIANCE**

EP offers beautiful stainless steel, aluminum, glass, real wood veneer laminate; high gloss lacquered finishes, etc.

And, our artistic nature, creativity and vast experience in using these materials give our lifts an unrivalled depth and uniformity to them. A thorough understanding of the materials we use in our production methods and a keen eye for detail ensures the material attributes are as uniformed as possible, as we use very strict criteria in the selection process of our materials.


The color, grain and moisture content of the wood must meet the very stringent quality standards required for EP in order to make it to the production process.





# **MODERNA CABIN**

**NEW STYLE LOOK** 







- Flush Cop

- Flush Profiles

### Standard Finishes

- Walls any Skinplate
- Cop and Profiles (F41PPS and F12PPS)

# Other Finishes available

- Skinplate
- Brushed or Polished Stainless Steel
- RAL Painted
- Steelcolor Special Stainlees Steel

# **CLASSICA CABIN**

THE GREAT CLASSIC







- Raised Profiles and Cop
- Skirting

### Standard Finishes


- Walls any Skinplate
- Cop and Profiles (F41PPS and F12PPS)

### Other Finishes available


- Skinplates
- Brushed or Polished Stainless Steel
- RAL Painted
- Steelcolor Special Stainlees Steel

— 14 EP | AESTHETIC BROCHURE | EP 15 —

# **CEILINGS**



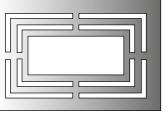




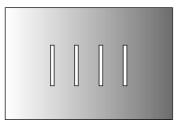
LED SPOTLIGHTS



**REGULAR** 



LABIRINT



LINE

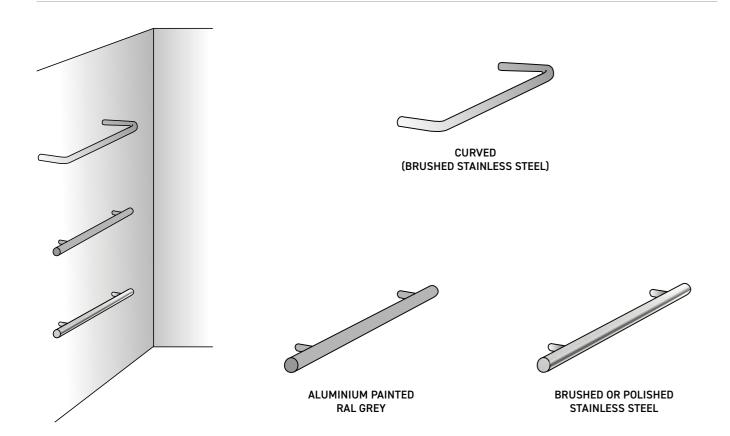
### Standard Finishes

- F41PPS, F12PPS and A490PP.

### Other Finishes available

- Skinplates
- Brushed or Polished Stainless Steel
- RAL Painted
- Steelcolor Special Stainless Steel

# **HANDRAILS**



All images shown are for illustration purpose only and may not be an exact representation of the product.

# **CAR OPERATING PANELS**







MODEL VERTICAL



Finishes

- Skinplates (standard F41PPS and F12PPS)
- Galvanized
- Stainless steel (brushed or polished)
- RAL painted
- Steelcolor Special Stainlees Steel

# **OTHER ACCESSORIES**

**BLACK PHONE STANDARD** 











**EMERGENCY** 

**KEY SWITCHES** E-BUTTON

PHONE DIALER, PHONE DIALER GSM

All images shown are for illustration purpose only and may not be an exact representation of the product.

16 EP | AESTHETIC BROCHURE AESTHETIC BROCHURE | EP 17 -



# STEEL STRUCTURE SHAFT





The cladding for the structures can be sheet steels or laminated glass.













TRANSPARENT

ETCHED NEUTRAL

STOP-SOL (SMOKE/BRONZE)

WHITE MILK

BRONZE

**SMOKE** 

All images shown are for illustration purpose only and may not be an exact representation of the product.

# **LANDING DOORS**

# SWING DOORS



### ALUMINIUM

## Frame and panel Finishes

- Aluminum anodized
- RAL painted (orange peel or polished/matt smooth)
- Natural transparent Glass or colored glass

# Accessories included

- RYOBI door opener
- Style short handle



### VILLA

# Frame Finishes

- Brushed or Polished Stainless
- RAL painted

## Panel Finishes

- Natural transparent glass

### Accessories included

- RYOBI door opener
- Villa stainless steel handle

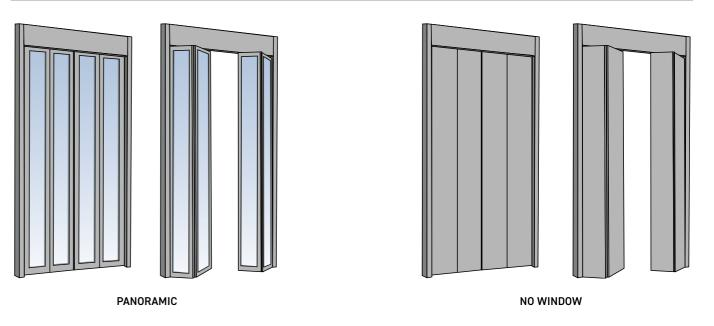






# **FOLDING DOOR**

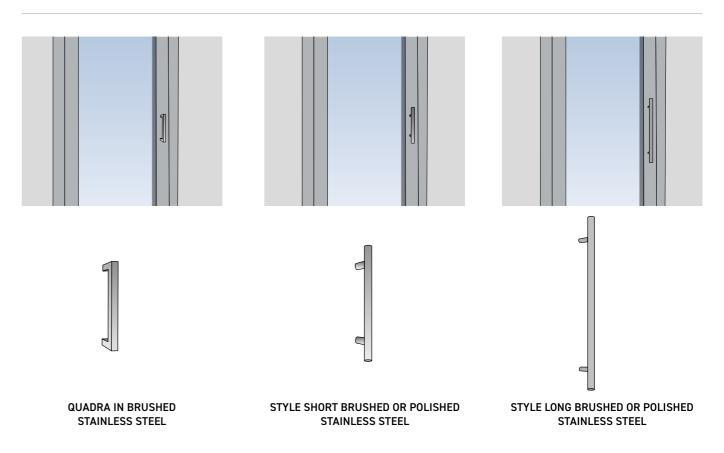
(OPTIONAL WITH SWING LANDING DOOR)



Finishes available

Brushed or Polished Stainless Steel, Skinplate or RAL painted.

# **SWING DOOR HANDLES**



All images shown are for illustration purpose only and may not be an exact representation of the product.

# **LANDING DOORS**

## **SWING DOORS**



### **CLASSIC DOOR**

Semi-automatic metal door available in a plain version or with glass, available in one or two panels, painted in the RAL range colours.



### SMALL WINDOW

First measure available among windows. Allows the possibility to see the car at landings.



### LARGE WINDOW

Intermediate window dimension, allows a greater passage of light inside the car.

# **LANDING DOORS**

## **SLIDING DOORS**



SIDE OPENING



CENTRE OPENING



THREE PANELS



### **GLAZED DOORS**

Panoramic size window, allows a full vision of the car. This type of doors is used frequently in units with metallic structure.



### DOUBLE GLAZED DOORS

Door that allows passage of very bright light, with its two separate windows. This solution is a viable alternative of the panoramic door.



FRAMED GLASS



**FULL GLASS** 



DIAMOND

Finishes available

Skinplates, Brushed or Polished Stainless Steel, RAL painted or Steelcolor Special Stainless Steel.

All images shown are for illustration purpose only and may not be an exact representation of the product.


All images shown are for illustration purpose only and may not be an exact representation of the product.

24 EP | AESTHETIC BROCHURE | EP 25 -



# **SLIDING DOORS**

THREE PANELS



# STANDARD MATERIALS

## **FLOORING**

## LINOLEUM



121-019



SUNSET ORANGE PRIVATE BLACK

131-081





0158

**TABAC GREY** 





DOTTED RUBBER **BLACK** 

# WALLS AND PANELS

# ITALIAN **SKINPLATES**









121-056

**FOGGY BLUE** 



0082

**BROKEN GREY** 





DL8 A **LEGNO CHIARO** 

DL36 A DARK WOOD

STAINLESS LOOK BIANCO LUCIDO

N4SA **GRIGIO SCURO** OPAC0

N3S NERO OPACO

A490PP BIANCO OPACO

F12PPS SIMILINOX



F41PPS



A32PP



DT29SMA

BEIGE





PPS11

**AVORIO** 



**GRIGIO** 

# **OPTIONAL MATERIALS**

# WALLS (ONLY FOR CLASSICA CABIN - NOT SUITABLE FOR ANGLES)

**PREMIUM** ITALIAN LAMINATE













4611

BRAMBLE



3331 **CORTEN GRIGIO** 

3192 **COPPERFIELD GRIGIO** 

4574 ROVERE ICELAND

4572 LARIX AMUR

4521 FRASSINO **AMERICANO** 

DARK





PINO WHITE CHIC



SIXTY

2618 SIXTY VERDE



4520 **ROVEDE ASBURGO** NATURALE

**PLASTIC** LAMINATE MATERIC **EXPRESSION** 



3318 VG TX





3319 LAR



3329 MK

**PLASTIC** LAMINATE WOODS





4515 LAR

4521 R

## **FLOORING**

**GRANIT** 











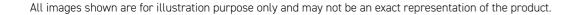
607 **POLAR ICE** 

616 PERLA BIANCA

2400 WHITE

2402 **DOVE TAIL** 

**BLACK STAR** 



All images shown are for illustration purpose only and may not be an exact representation of the product.

28 EP | AESTHETIC BROCHURE AESTHETIC BROCHURE | EP 29 -

# **OPTIONAL MATERIALS**

# WALLS AND PROFILES

STAINLESS STEEL







POLISHED STAINLESS STEEL

STAINLESS STEEL QUADRETTO

**BRUSHED** STAINLESS STEEL

**SPECIAL** STAINLESS STEEL









**5WL LUCIDO** 





PIOGGIA BRONZO


SC 147

SC 111

LINO LUCIDO



ORO SB



STRIPES BRONZO DOTS BRONZO

SC 1077 D

QUADRO ORO

LINO ROSSO

PERLA ORO

**GOCCIA BLU** 



PELLE VERDE









RETE BLU

**GOCCIA ROSSO** 



All images shown are for illustration purpose only and may not be an exact representation of the product.





# **EP ELEVATORI PREMONTATI SRL**

www.epelevators.com | info@epelevators.com

